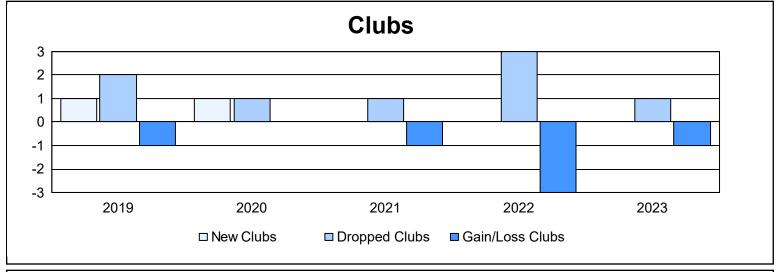
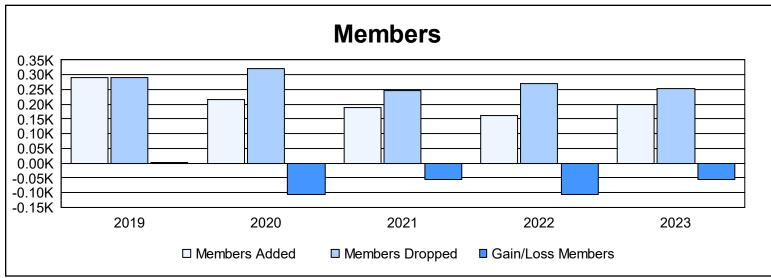
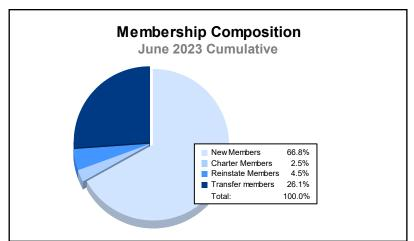
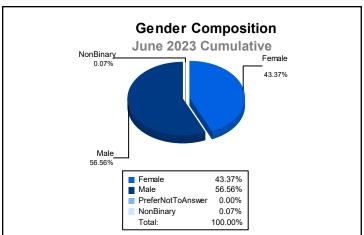
District 201Q3 As of June 2023 Cumulative

Year	New Clubs	Dropped Clubs	Gain/ Loss Clubs	New Members	Charter Members	Reinstate Members	Transfer Members	Total Member Added	Total Members Dropped	Gain/ Loss Members
2018-2019	1	2	-1	222	26	9	34	291	289	2
2019-2020	1	1	0	135	42	9	30	216	321	-105
2020-2021	0	1	-1	157	3	5	25	190	247	-57
2021-2022	0	3	-3	119	2	7	35	163	271	-108
2022-2023	0	1	-1	133	5	9	52	199	254	-55
Average	0	2	-1	153	16	8	35	212	276	-65









MBR0065 Page 2 of 2 8/7/2023 3:45:54PM